# Digital Evidence on Mobile Devices

#### **Eoghan Casey and Benjamin Turnbull**

Mobile devices such as cell phones and smart phones have become an integral part of peoples' daily lives, and as such, they are prone to facilitating criminal activity or otherwise being involved when crimes occur. No other computing device is as personal as the mobile phone, effectively providing a computer in a pocket. Whereas computers, laptops, servers, and game machines might have many users, in the vast majority of cases, mobile devices generally belong to an individual.

Although compact, these handheld devices can contain personal information including call history, text messages, e-mails, digital photographs, videos, calendar items, memos, address books, passwords, and credit card numbers. These devices can be used to communicate, exchange photographs, connect to social networks, blog, take notes, record and consume video and audio, sketch, access the Internet, and much more. As the technology develops, higher data transmission rates are allowing individuals to transfer more data (e.g., digital video), and the computing power in these devices enables us to use them in much the same way as we used laptop systems over the past decade. Because these devices fit in a pocket or bag, they are often carried wherever a person goes and can be used to determine a person's whereabouts at a particular time. This rapid development of mobile computing and communication technology creates opportunities for criminals and investigators alike.

The information stored on and associated with mobile devices can help address the crucial questions in an investigation, revealing whom an individual has been in contact with, what they have been communicating about, and where they have been. Sexual predators can use a mobile device to make initial contact with victims, exchange photographs or videos, and groom victims, creating a vivid cybertrail for digital investigators to follow. Mobile devices have been instrumental in solving homicides, are used by terrorists for reconnaissance and coordination, can be used to smuggle contraband across borders, and are frequently found in prisons despite being prohibited. Members of major criminal organizations and gangs use mobile devices to coordinate activities

### CONTENTS

g n	Mobile Device Forensics2
e D	Types of Evidence on Mobile Devices6
L- S,	Handling Mobile Devices as Sources of Evidence16
S. D	Forensic Preservation of Mobile Devices19
a Il n	Forensic Examination and Analysis of Mobile Devices29
e n 2.	Forensic Acquisition and Examination of SIM Cards38
y s	Investigative Reconstruction Using Mobile Devices40
S	Future Trends42
e -	Summary43
g	References44

and share information, even when they are in prison, and digital investigators can gain significant insights into these groups using information from their mobile devices. Information on mobile devices can also be of use in serious crimes when a person of interest may not realize that they are carrying a mobile device or not thinking of it as a source of incriminating digital evidence.

### CASE EXAMPLE: POCKET-DIAL M FOR MURDER

Ronald Williams killed his wife Mariama, apparently in a fit of rage after learning that she had an affair. Unbeknownst to Williams, his cell phone pocket-dialed his wife's cell phone during the crime and the call went to voicemail. The recording on his wife's voicemail captured him stating that he was going to kill her, followed by her screams and their 2-year-old daughter pleading with Williams to stop (Krueger, 2011).

The increasing computational power of mobile devices has afforded even greater uses, and with that, greater potential for misuse. For instance, some mobile devices are optimized for data acquisition such as credit card scanning and scientific measurements (e.g., voltage, temperature, acceleration). This flexibility has ramifications beyond the manufacturer's intentions, and mobile devices have been used to steal credit cards and trigger bombs (van der Knijff, 2009; Wilson, 2006).

This chapter demonstrates how mobile devices can be useful as sources of digital evidence, describes the basic operation of mobile devices, and presents tools and techniques for acquiring and examining digital evidence on these devices. Notably, mobile devices are just one type of embedded system and there are advanced approaches to extracting information from such devices, including JTAG access and chip-off extraction. A more in-depth treatment of embedded systems, including GSM mobile telephones, is provided in the *Handbook of Digital Forensics and Investigation* (Van der Knijff, 2009) and the cmdLabs Web site (http://www.cmdlabs.com).

### **20.1 MOBILE DEVICE FORENSICS**

Mobile devices are dynamic systems that present challenges from a forensic perspective. Additionally, new models of phones are being developed globally, with some experts postulating that five new phone models are released every week (Jones, 2008). The growing number and variety of mobile devices makes it difficult to develop a single process or tool to address all eventualities. In addition to a growing variety of smart phones and platforms including Android systems, Blackberry, Apple iPhone, and Windows Mobile, there are a massive number of low-end phones using legacy OS systems.

Furthermore, there are some unique considerations when preserving mobile devices as a source of evidence. Most mobile devices are networked devices,

sending and receiving data through telecommunication systems, WiFi access points, and Bluetooth piconets. Digital evidence in mobile devices can be lost completely as it is susceptible to being overwritten by new data or remote destruction commands it receives over wireless networks. Additionally, in order to extract information, it is necessary to interact with the device, often altering the system's state. As with any computer, interacting with a mobile device can destroy or alter existing evidence. Fortunately, by following the processes outlined in Chapters 3 and 6, it is possible to obtain usable digital evidence from mobile devices in a forensically sound manner acceptable to a court of law.

Mobile devices are challenging from a data recovery and analysis standpoint as well. With their increasing functionality and growing data stores, mobile devices are becoming analogous to computers with specific functions (mainly as a conduit for communications and Internet access). Keeping up with all of the various file systems, data formats, and data sources on mobile devices is an ongoing challenge.

However, a major advantage of mobile devices from a forensic perspective is that they can contain deleted information even after an individual has attempted to render it unrecoverable. The underlying reason for this persistence of deleted data on mobile devices is in the use of Flash memory chips to store data. Flash memory is physically durable against impact, high temperature, and pressure, making it more difficult to destroy. In addition, Flash memory has a limited number of writes and can only be erased block-by-block, and mobile devices generally wait until a block is full before erasing data. Furthermore, mobile devices use proprietary wear leveling algorithms to spread write/erase across Flash memory blocks, which can result in deleted data remaining for some time while new data are written to less used portions of memory. In order to access and recover older/deleted copies of data, it is necessary to acquire a full copy of physical memory as covered later in this chapter.

For all the collection, extraction, and analysis issues mobile devices present, they are an excellent source of digital evidence and can provide insight unavailable from other devices. Additionally, the personal nature of the device makes it easy to establish the last mile evidence required to tie a device to an individual.

### 20.1.1 Fundamentals of Mobile Device Technology

Mobile devices are simple computers with a CPU, memory, batteries, input interfaces such as a keypad or mouthpiece, and output interfaces such as a screen or earpiece. Data in memory are generally the focus of a forensic examination, but some understanding of the input and output components is needed to access these data. In some instances, it may be sufficient manually to operate a device and read information from the display. However, to recover deleted data or perform more advanced examination, specially designed tools are needed to interface with the device. In some situations, it is sufficient to acquire specific information of interest from a mobile device via a cable connected to the data port, but in other circumstances it is necessary to attach a specialized connector directly to the circuit board in order to acquire all of the information needed in a case. Knowledge of how data are manipulated and stored on handheld devices is sometimes needed to acquire all available digital evidence from handheld devices without altering it and translate it into a human readable form. For instance, placing a mobile device on a cradle and synchronizing it with a computer to obtain information from the device will not copy all data and may even destroy digital evidence.

Mobile devices use radio waves to communicate over networks with various frequencies and standard communication protocols. Two of the most common mobile communication protocols are GSM and CDMA. Another common technology used in the United States and some other countries is iDEN.

As shown in Figure 20.1, mobile devices can have several identifiers, depending on the manufacturer, region, and technology. GSM devices are assigned a unique



#### FIGURE 20.1

A Nokia device with various identifiers, including its IMEI and part number. The bot-tom right shows a SIM card with the ICC-ID.

number called the International Mobile Equipment Identity (IMEI), which includes a serial number for the device. On CDMA phones, the (ESN) is an 11-digit number with the first three digits designating the manufacturer and the remainder unique to the device. The ESN is being replaced with the MEID, which is the CDMA equivalent of the IMEI. There are tools available online that can be used to interpret many of these numbers (e.g., www.numberingplans.com). In addition, some manufacturers assign their own unique serial numbers to mobile devices they make, and Bluetooth-enabled devices also have a unique hardware (MAC) address. Some mobile devices also have an FCC-ID which can be used to search the Web site of the U.S. Federal Communication Commission (http://www.fcc..gov/oet/ea/fccid/) for details about the device, including user manual and photographs.

### 20.1.2 SIM Cards

GSM devices use SIM cards to authenticate with the network and store various information, including some user-generated activities. SIM cards follow a standard for what information is stored where on the card. However, SIM cards come in slightly different shapes and sizes as shown in Figure 20.2. As a result, a SIM card reader may not be able to accommodate or read data from all SIM cards.




FIGURE 20.2 SIM cards of various sizes.

SIM cards are comprised of a microprocessor, ROM, and RAM, and are assigned a unique Integrated Circuit Card Identifier (ICC-ID). The ICC-ID contains the mobile country code (MCC), mobile network code (MNC), and a serial number of the card. These smart cards are used to authenticate users on GSM and UMTS networks. The SIM card contains information relating to the network and user, including an authentication key (called Ki) needed to establish a connection with the network, the subscriber's personal identification number (PIN) for restricting use of the SIM, and the subscriber's phone number, which is called the Mobile Subscriber ISDN (MSISDN).

The SIM also contains an International Mobile Subscriber Identity (IMSI) that is uniquely associated with the subscriber and is comprised of a country code, a mobile network code, and subscriber identification number. A SIM card may also contain a Temporary Mobile Subscriber Identity (TMSI) and Location Area Identity (LAI). The TMSI is often used over the radio link to avoid revealing the IMSI number to others who may be eavesdropping with radio-related interception equipment. The TMSI and LAI generally change each time a device moves to a new location area within the mobile network.

Not all of the information stored on a SIM card is known or easily accessible by the subscriber. Notice also the separation between the mobile device and the SIM card: a SIM card can easily be transferred to another mobile device.

### 20.2 TYPES OF EVIDENCE ON MOBILE DEVICES

The forensic benefit of mobile devices in an investigation varies, depending on the criminal acts being investigated, the capability of the mobile device, and how it has been used. Data associated with mobile phones is found in a number of locations; embedded memory, attached removable memory, and the Subscriber Identity Module (SIM) card. Not all of these components will be available or necessary for all investigations, but in some cases there may be multiple SIM cards, removable media, or even more than one mobile device.

### PRACTITIONER'S TIP

#### Concealment Behavior of Mobile Criminals

Some criminals are aware of the risks associated with their use of mobile devices. To avoid apprehension, members of certain organized criminal operations will use multiple SIM cards or prepaid mobile devices that are difficult to trace and inexpensive enough to be effectively disposal (a.k.a. burners). After a SIM card or mobile device has been used for a prolonged period, criminals may attempt to destroy them to thwart data recovery. However, useful information may be recoverable from damaged mobile devices or SIM cards. In addition, these people are not immune to technology trends and may also carry high-end personal mobile devices that may provide digital investigators with some insights into the criminals' activities.

Not all phones are created equal, and what is extractable from a device is dependent on its capabilities. Table 20.1 provides a breakdown of phone functionality. The baseline phone information is common across the vast majority of consumer mobile phones, whereas the smart phone evidentiary value extends this basic functionality and associated information.

Table 20.1 Pot	ential Evidence Related to M	Iobile Devices
Baseline phone	Hardware	Handset date and time; International Mobile Equipment Identity (IMEI)
	User-created information	Address book; SMS; calendar, memos; to-do lists
	Phone-created information	Call register (received, sent, missed)
Smart phone	User-created information	Photographs (including EXIF data); video/audio; maps, MMS; GPS waypoints; stored voicemail; files stored on system; connected computers
	Internet-related information	Online accounts; purchased media (often discoverable in embedded metadata); e-mail; Internet usage; social networking information
	Installed third-party applications	Alternate messaging and communication systems; additional capabilities; malware applications; penetration testing; other applications—anything can help provide alibi or tie to an individual
Local workstation	Transferred information	Tethered mobile devices; backed- up phone data; backed-up third-party applications; store accounts; purchased media
Carrier	Tracking information	Connected cell towers over time; location at different times; current location (inaccurate)
	Usage information	Billing information; call register over time; Internet/data usage; messages not delivered (after radio isolation); be warned—SIM cloning does occur and information is not to be taken at face value
SIM card	Identifiers	Subscriber identifier (IMSI); SIM card identifier (ICC-ID)
SIM card	Usage information	SMS; abbreviated dial names/ numbers; last dialed numbers; location areas

Given the wide range of potential functionality, when dealing with a particular mobile device in a case, it is advisable to determine its full functionality to get a better sense of what types of digital evidence it may contain. Manufacturer documentation can provide this information, and there are Web sites that catalog the capabilities of many mobile devices such as phonescoop.com or GSMarena.com as shown in Figure 20.3.

### Apple iPhone 4

	GENERAL	2G Network	GSM 850 / 900 / 1800 / 1900
		3G Network	HSDPA 850 / 900 / 1900 / 2100
		Announced	2010, June
07.0		Status	Available. Released 2010, June
	SIZE	Dimensions	115.2 x 58.6 x 9.3 mm
		Weight	137 g
	DISPLAY	Туре	LED-backlit IPS TFT, capacitive touchscreen, 16M colors
		Size	640 x 960 pixels, 3.5 inches
Samsung 19000 Galaxy			<ul> <li>Scratch-resistant oleophobic surface</li> <li>Multi-touch input method</li> <li>Accelerometer sensor for auto-rotate</li> <li>Three-axis gyro sensor</li> <li>Proximity sensor for auto turn-off</li> </ul>
S vs. Apple iPhone 4: Collision course	SOUND	Alert types	Vibration, MP3 ringtones
19 Apple iPhone 4 review:		Speakerphone	Yes
Love it or hate it			- 3.5 mm headset jack
1 Apple iOS 4 review:	MEMORY	Phonebook	Practically unlimited entries and fields, Photocall
Getting there		Call records	100 received, dialed and missed calls
Read opinions		Internal	16/32 GB storage, 512 MB RAM
Compare		Card slot	No
₽ Pictures	DATA	GPRS	Class 10 (4+1/3+2 slots), 32 - 48 kbps
@ 360° view		EDGE	Class 10, 236.8 kbps
Related (new)		3G	HSDPA, 7.2 Mbps; HSUPA, 5.76 Mbps
Manual		WLAN	Wi-Fi 802.11 b/g/n
5 Manual		Bluetooth	Yes, v2.1 with A2DP
CHECK PRICE		Infrared port	No
<ul> <li>WElectronics</li> </ul>		USB	Yes, v2.0
▶ Plemix	CAMERA	Primary	5 MP, 2592 x 1944 pixels, autofocus, LED flash
Negri Electronics		Features	Touch focus, geo-tagging
gsmnation.com		Video	Yes, 720p@30fps, LED video light, geo-tagging

#### FIGURE 20.3

Details from GSMarena for iPhone 4.

At a minimum, mobile phones can be expected to contain address books, call registers, and Short Messaging Service (SMS) messages, also called *text messages*, as shown in Figure 20.4.

Text messages have the benefit of providing full transcripts, unlike call records, and date-time stamps of received SMS messages are usually accurate because they are inserted by systems operated by the network service provider rather than by the mobile device itself. However, there are investigative disadvantages

		2		
Pim	Historical Data State	15:		
Phone	Current Data			
PhoneBook	Current Data			
Media	From	Date	Subject	From: H Cell(cell)
🔟 Calendar	H Cell(cell)	2008-11-27 15:47:49	<none></none>	Callback #:
Memo	CHRISD(cell)	2008-07-25 13:50:30	<none></none>	Subject: <none></none>
Todo	H Cell(cell)	2008-12-20 00:23:17	<none></none>	Date: 2008-12-08 00:25:
Todo SMS	H Cell(cell)	2008-12-14 16:23:34	<none></none>	Priority: Normal
	CHRISD(cell)	2008-12-05 22:06:32	<none></none>	Read?:
	H Cell(cell)	2008-11-27 23:49:57	<none></none>	Locked:
- Sent	CHRISD(cell)	2008-12-07 18:13:20	<none></none>	
Saved	CHRISD(cell)	2008-12-15 13:22:04	<none></none>	
	Eoghan(cell)	2008-12-08 15:56:46	<none></none>	
Call History	JOHNNY(cell)	2008-12-01 23:52:20	<none></none>	Memo
Play List	H Cell(cell)	2008-12-08 00:25:23	<none></none>	GO STEELERS.
T9 Editor	CHRISD(cell)	2008-12-07 18:14:30	<none></none>	
a	H Cell(cell)	2008-11-26 20:30:47	<none></none>	
~~	CHRISD(cell)	2008-10-08 20:17:31	<none></none>	
	JAY(home)	2008-09-15 01:24:55	<none></none>	
	Justin(cell)	2008-12-09 16:44:34	<none></none>	

FIGURE 20.4

SMS messages and other items from a Motorola V3 Razr acquired using BitPim.

with messages; there is no record of when messages were first read (only if they have been accessed), and messages may be incomplete if they have been erased from the handset. Some acquisition methods may recover deleted messages, but this is dependent on the extraction method as discussed later in this chapter.

Smart phones have baseline phone functionality but are vastly more powerful and extendable, and hence have greater evidentiary value. Figure 20.5 shows digital photographs and other information acquired from a Windows Mobile device.

م tures	Picture Pictures	ES stored on the device or on re	movable media	(534 items)		
	Picture	Name	Size	MetaData	Path	Created
teos		IMAGE_002.jpg	155.85 KB	EquipMake: T-Mobile Dash EquipModel: T-Mobile Dash XResolution: 72 YResolution: 72 ResolutionUnit: 2 DateTime: 2009:04:22 16:47:2 ExifDTOrig: 2009:04:22 16:47:	\My Documents\My Pictures\	4/22/2009 8:47:24 PM (UT
ents	- <b>N</b> -E	IMAGE_001.jpg	390. <del>44</del> KB	EquipMake: T-Mobile Dash EquipModel: T-Mobile Dash XResolution: 72 YResolution: 72 ResolutionUnit: 2 DateTime: 2009:04:22 16:46:2 ExifDTOrrig: 2009:04:22 16:46:4	\My Documents\My Pictures\	4/22/2009 8:46:24 PM (UT

### FIGURE 20.5

Photographs acquired from a Windows Mobile device using XRY showing EXIF header information.

Photographs, audio, and video can provide some of the most compelling digital evidence in a case. Recall the case of Gaumer described in Chapter 10 involving an accidental voicemail that apparently captured the sounds of the victim being physically assaulted. In some cases accomplices use mobile devices to record a crime, as occurred in the UK when a 15-year-old girl who was found guilty of aiding and abetting manslaughter after she recorded the fatal beating of a man (Borland, 2008). In other cases, perpetrators themselves have filmed their crime.

### CASE EXAMPLE (MANCHESTER, UK, 2010)

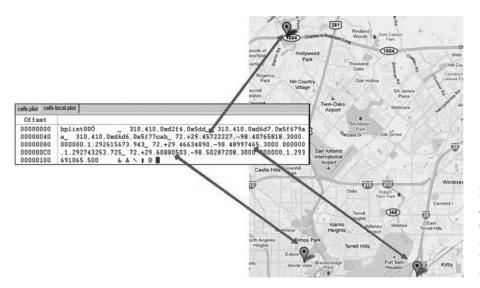
Investigation into the death of 15-month-old Charlie Hunt revealed that he had been beaten by his mother's boyfriend, Darren Newton, over several months (Williams, 2010). Incriminating evidence was found in the form of videos that Newton had taken using his mobile device of himself assaulting the child. The videos, apparently taken over a period of months, showed Newton repeatedly slapping the child on the head for extended periods. On November 19, the final time that Newton assaulted Charlie Hunt, the child died. Newton was sentenced to life in prison for murder.

Smart phones have Internet capability rivalling that on many computers. A more advanced smart phone will additionally store an Internet history, Internet cache, Internet bookmarks, MMS, e-mail, photographs, videos, and installed third-party applications and may be used for transferring computer files. Email and Internet browser history and bookmarks can provide great forensic insight, and phones provide another source of this data. There is also a wealth of information in third-party installed applications. Although online application marketplaces have existed for several years, they are now playing an increasing part of the user experience in mobile devices and greatly augment the capability of individual mobile phones.

### 20.2.1 Location Information

The ability to determine the location of mobile devices during a period of interest is a powerful investigative capability. Some mobile devices record the location of cellular towers they contacted, potentially providing a historical record of the user's whereabouts over a given period. For instance, iPhones store the locations of recently used cellular towers in a file as shown in Figure 20.6.

GPS-enabled devices may also contain remnants of past locations and maps that can be useful in an investigation. Additionally, EXIF data embedded in digital photographs can add additional evidentiary value, providing the date and time the photograph was created, the device type used to create it, and potentially the GPS coordinates of where the photograph was taken as shown in Figure 20.7. Onboard GPS may also provide the user with mapping functionality, and hence provide forensic investigators with waypoints, plotted destinations, and routes taken.



### FIGURE 20.6

A file from an iPhone containing longitude and latitude of cellular tower locations used by the device.

🏁 1243708959280 - JPEGsnoop	
File Edit View Tools Options Help	
D 🛱 🖬 👗 🛍 🛍 🎒 📍	
Dir Length = 0x000B	
[Make	] = "'HTC"
[Model	] = "T-Mobile G1"
[Orientation	] = Row 0: top, Col 0: left
[XResolution	] = 72/1
EXIF GPSIFD @ Absolute 0x0000020A	
Dir Length = 0x000B	
[GPSVersionID	] = 2.2.0.0
[GPSLatitudeRef	] = "N"
[GPSLatitude	] = 39 deg 19' 0.000"
[GPSLongitudeRef	] = ""W"
EXIF SubIFD @ Absolute 0x000000FE	
Dir Length = 0x000C	
[ExifVersion	] = 02.20
[DateTimeOriginal	] = "2009:05:30 14:42:38"
[DateTimeDigitized	] = "2009:05:30 14:42:38"
[ComponentsConfiguration	] = [Y Cb Cr .]
[FlashPixVersion	] = 01.00
[ColorSpace	] = sRGB
[ExifImageWidth	] = 1536
<	
Image (RGB, DC) @ 12.5% (1/8)	
inage (100, 00) @ 12.576 (170)	

#### FIGURE 20.7

An EXIF header from a digital photograph showing the GPS coordinates of the originating device at the time the photograph was taken.

### 20.2.2 Malicious Code on Mobile Devices

As mobile devices are being used more to conduct online banking and shopping, they are becoming prime targets for computer criminals to steal money or valuable information. For instance, a fake banking application for Android devices was disseminated to unsuspecting users and sent information to a third party without their consent (2010, Rogue phishing app smuggled onto Android marketplace, John Leyden, http://www.theregister .co.uk/2010/01/11/android\_phishing\_app/). More sophisticated malware allows criminals to intercept SMS messages associated with online banking transactions, enabling them to steal money directly from a victim's bank account.

### CASE EXAMPLE: ZEUS IN THE MOBILE

A malicious Trojan program called ZeuS was designed to monitor activities of the users on a computer and steal their online banking information. A variant of this program tricked computer users to provide information about their mobile device. This information was then used to intercept SMS messages associated with online banking, and to capture mobile transaction authentication numbers used to approve unauthorized bank transactions.

In addition, programs are available to monitor activities on mobile devices, including Windows Mobile, Blackberry, and iPhone. These programs are sometimes called *spouseware*, effectively eavesdropping on the user of the device. Details about text messages, calls, Internet browsing, and GPS coordinates are recorded and can be viewed via a Web site by a person with the associated credentials. For instance, Figure 20.8 list text messages on a Windows Mobile device running MobileSpy. This information is only viewable by someone with a username and password associated with that specific installation of MobileSpy. These programs leave traces on mobile devices that can be found through forensic examination.

As people and organizations become more reliant on mobile devices, computer criminals will devote more attention to exploiting these devices to victimize individuals and break into corporate networks.

Mobile devices can also be used as a platform to launch attacks against other systems. Several computer and network security tools have been ported to mobile devices. Port scanners, wireless network security analyzers, and penetration testing frameworks such as Metasploit have all been ported or developed for Apple iPhone and Android devices. Although not official, these application types do exist and may be used for crime. The presence of such applications is of interest in computer misuse investigations (Moore, 2007).

			Monito		ecord Text	droid, more! Messages all Details!	
Spy Software for Mobile Phone Monitor Text Messages, Call Details and						17.0	•
HOME >	SMS L	.ogs 🔪 🛛 Cai	LL LOGS >	GPSLOGS >	SUPPO	RT > LOGOUT >	
LOG VIEWERS	SMS	IS LOGS M Messages Sen wing 1 - 3 of 3	t and Receive	d	ownload CSV	/   Show All   Outgoing   Incor	ming
		TIME	SENDER	RECEIVER	DIRECTION	TEXT MESSAGE	_
USER TOOLS		2010-01-07 15:38:53	12036452774	Monitored Device	Incoming	Delivered!	Q
		2010-01-07 13:56:51	Monitored Device	2036452774	Outgoing	Transfer complete. Awaiting delivery.	Q
<ul> <li>→ Search Logs</li> <li>→ Clear All Logs</li> </ul>		2010-01-05 12:17:20	Monitored Device	2036452774	Outgoing	Meet me in 2 at the usual	Q
<ul> <li>→ Change Password</li> <li>→ User Settings</li> <li>→ Logoff Account</li> </ul>	Sele	ct All   Deselect	All Delete			Page 1 of 1 < >	>>

### **FIGURE 20.8**

MobileSpy used to intercept text messages on a mobile device and post them to a Web server.

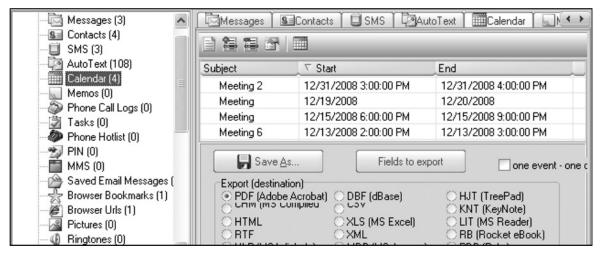
### 20.2.3 Thinking Outside of the Device

Digital investigators must always keep in mind that mobile devices can connect to various networks via cellular towers, WiFi access points, and Bluetooth. The networked nature of mobile devices creates opportunities and dangers from a forensic standpoint. Connected networks can contain investigatively useful information related to mobile devices, but can also enable offenders to obliterate incriminating evidence remotely. For instance, Apple provides a Web-based service to remotely wipe a lost or stolen iPhone, and organizations that centrally manage Blackberry devices can remotely wipe a specific device from Blackberry Enterprise Server.

Network service providers may provide information for consistency with the data extracted from the phone, or may be additional to what can be recovered from the device. Billing records are maintained by network service providers for many subscribers. Customers that have a monthly usage plan will receive an itemized bill showing the calls, messages, and data activities associated with their mobile device. Once subscriber information is retrieved by

digital investigators, a carrier may provide additional historical call records, unretrieved SMS messages, billing information, and cell towers the device has connected to over time, the latter providing an inexact method of physically determining where a phone has been. These records can provide useful historical details that are no longer recoverable from the mobile device itself. For example, the numbers dialed may connect a suspect with a victim. In addition, network service providers generally maintain call detail records that can provide specific details about each call and message pertaining to a mobile device. For more in-depth coverage of the types of information that are available from network service providers that can be useful in an investigation, see the "Wireless Networks" in *Digital Forensics and Investigation* (Dario Forte, 2009).

Data relating to a handheld device can often be found on associated desktop computers. For example, when a mobile device is synchronized with a desktop computer, data are stored in backup files indefinitely. Items that have been erased from the device may still exist on the desktop including e-mail messages and private data. These files may be stored in a proprietary format and it may be necessary to obtain specialized tools to interpret these backup files on the desktop. For instance, Blackberry backup files are stored in an IPD format that can be viewed using Amber ABC Converter as shown in Figure 20.9.



#### FIGURE 20.9

Amber ABC Converter used to view a Blackberry IPD file.

Digital investigators can obtain information about online accounts that have been used on mobile devices to connect with cloud-based services such as Gmail. For instance, the following user account information was extracted from a keychain database on an iPhone, including accounts on Yahoo, Hotmail, and Windows Live.

```
F:\tools>sqlite3.exe "iPhone2\Keychains\keychain-2.db"
SQLite version 3.6.16
Enter ".help" for instructions
Enter SQL statements terminated with a ";"
sqlite> select labl,acct,svce from genp;
|eric.rooster@yahoo.com|Yahoo-token
|erooster@live.com|
lerikroost@hotmail.com|
ltherooster@hotmail.com|
ltherooster@hotmail.com|com.apple.itunesstored.keychain
erooster|MMODBracketsAccount|
LumosityBrainTrainer|erooster|LumosityBrainTrainer
```

Communications, documents, and multimedia created using a mobile device may be transferred to cloud-based services for long-term storage. Mobile devices that are capable of accessing the Internet can provide further linkage to online social networks such as Facebook, which can provide digital investigators with further information about who an individual is associated with. Therefore, digital investigators may find a treasure trove of data on these servers that is no longer available on the mobile device itself.

Digital investigators can also use information from mobile devices to learn more about the user's social network. Even a basic mobile phone can provide digital investigators with a wealth of information about the user's social network—analysis of contacts and address books provides an indication of an individual's social, work, and family networks. The ability to reconstruct social networks using information from mobile devices is a powerful tool for investigating any criminal organizations including drug dealers, gangs, human traffickers, and terrorists (Koschade, 2006).

### CASE EXAMPLE: CLEANING THE STREETS

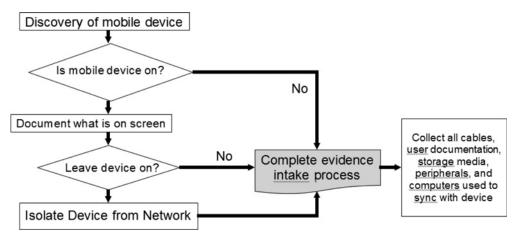
Although drug dealers were using cheap, disposable mobile devices to conduct their criminal enterprise, digital investigators were able to use information from these devices to apprehend over 20 drug dealers in Medford, Oregon. In addition to linking drug dealers based on call history recovered from mobile devices, digital investigators recovered photographs of individuals doing or selling drugs (Conrad, 2010).

For a single mobile device it is often useful to know whom someone knows, but there is additional benefit for large investigations. Where multiple devices are involved, analysis of overlapping networks can provide leads on common friends or acquaintances and how communication occurs between otherwise unrelated groups. Analysis of the call register will add greater insight into the strength of the connections between individuals and can provide a timeline of communication. Both the call register and address book on a mobile device can also be used as a way of corroborating or refuting testimony from the phone's primary user.

### 20.3 HANDLING MOBILE DEVICES AS SOURCES OF EVIDENCE

In general, the same forensic principles that apply to any computing device also apply to mobile devices in order to enable others to authenticate acquired digital evidence. Recall that the purpose of a forensically sound process is to document that the evidence is what you claim and has not been altered or substituted since collection. At a minimum, all steps taken to extract data should be recorded to support transparency and repeatability, enabling others to assess and repeat your work. In addition, the MD5 hash of acquired data should be calculated and documented, allowing others to verify that nothing has been altered since the data were acquired. Any issues encountered during the acquisition process should also be noted, even when they are embarrassing or the cause is unknown. Documentation must also show continuous possession and control throughout its lifetime. Therefore, it is necessary not only to record details about the collection process, but also every time it is transported or transferred and who was responsible.

Keep in mind that some devices can receive data through wireless networks that might bring new evidence but might overwrite existing data. Therefore, an investigator must make a calculated decision to either prevent or allow the device to receive new data over wireless networks as depicted in Figure 20.10. Removing the battery from a mobile device will prevent it from communicating but may also activate security measures such as lock codes and encryption that could prevent further access to data on the device. In addition, when using acquisition methods that require the mobile device to be powered on, it is necessary to isolate the mobile device from networks.





Flowchart of handling mobile devices.

Network isolation ensures that the contents of a phone reflect the time at which it was seized, disallowing changes that may occur to it after it has been seized. Actions over the network that can alter content include receiving phone calls, messages, network polling activity, and the use of remote erasure systems; the latter being an enterprise feature designed for corporate smart phones. Such network activities can alter the contents of a mobile device, potentially adding new data, overwriting existing data or unallocated space, or erasing the phone contents remotely.

Some devices can be reconfigured to prevent communication with the network. Devices that do not have such a feature can be isolated from radio waves by placing them in Faraday isolation, such as radio-frequency shielded evidence containers, which block network communications. Signal jamming systems provide another means for preventing mobile devices from communicating with a network but this type of equipment is illegal in some jurisdictions. Network isolation practices must be maintained during forensic analysis, and this is achieved with shielded mobile phone examination rooms or extraction cases. To protect the device against damage or accidental activation, package it in an envelope or bag.

#### PRACTITIONER'S TIP

#### Mobile Device Triage

Given the dynamic and rapidly evolving nature of mobile device forensics, it is sometimes necessary to acquire data the moment it is observed and available. In some situations, such as military operations or bomb threats, there is neither the time nor resources to isolate the device from the network prior to extracting information. Furthermore, any delays could allow timed security locks to activate or provide a window for remote wiping. Effective on-scene triage processes and tools may preserve evidence that would otherwise be lost, and can make the difference between life and death in certain situations (Mislan, Casey, & Kessler 2010).

After taking precautions to protect data on the device, examine it for physical damage or suspicious modifications. In most cases, a cursory examination of the exterior of the device will suffice. However, when dealing with a very technically savvy or dangerous offender, some investigative agencies use X-ray or high-resolution microscopes to detect physical damage or modifications.

With the decreasing size of memory modules, they can be easily overlooked, hidden, destroyed, or swallowed. The microSD card in Figure 20.11 can store 256 MB of data, and much larger capacity cards are emerging. These storage modules can contain multimedia files, SMS/MMS messages, as well as backups of data from the mobile device.



#### **FIGURE 20.11**

A 1-GB removable storage media card in a G1 mobile device that has a small enough form factor to be overlooked but large enough storage capacity to contain useful digital evidence.

Even experienced forensic practitioners sometimes overlook these small-scale storage modules. The slot for these storage modules is very difficult to find on some mobile devices like the G1. If, while assessing the capabilities of a mobile device, you find that the device supports a removable storage card check for the presence of such a card in the evidentiary device right away. When you find a removable storage module in a mobile device, remove it immediately to preserve the information that it contains.

These storage media are generally FAT formatted and can be handled in a forensic manner in the same way as other storage media. Specifically, document the serial number and any other identifying details, examine the media for damage, activate write protection switches if present, and then create a forensic duplicate of the contents via a suitable adapter. The resulting forensic duplicate can be examined using your forensic software of choice, enabling exploration of the file system and recovery of deleted files.

### PRACTITIONER'S TIP

#### Evidence Contamination

When certain mobile devices are powered on without their SIM card, they instruct the user to insert a SIM card. Do not insert your personal SIM card since data transfer or data loss may occur. For example, Windows Mobile devices automatically import the contents of an inserted SIM card. So, if you were to insert your own SIM card, the device will be contaminated with your personal data from the SIM card.

In addition to collecting a mobile device itself, it is important to look for associated items that might contain data or help extract data from the device. Removable memory and SIM cards can contain more data than the device itself and interface cables and cradles may be needed to connect the device to an evidence collection system. As with any other computer, document the types of hardware and their serial numbers, taking photographs and notes as appropriate. If a device is on when it is found, leave it on if possible because turning it off may activate password protection, making it more difficult to extract data from the device later. Also, document any information visible on the display including the date and time of the system clock.

### 20.4 FORENSIC PRESERVATION OF MOBILE DEVICES

Given the variety of mobile devices, it should come as no surprise that there is no single, standardized method of accessing all of them to extract data using software or hardware. This is one of the first major hurdles of mobile device forensics, because without any means of accessing the data on a device, you are left with only one option: manual examination. When acquiring data from mobile devices, there are a variety of options and the specifics of a case and the mobile device will dictate which approach is most suitable. A corollary of this fact is that no single tool will cover all mobile devices nor will a single tool cover all situations. The current available methods for extracting data from mobile devices are summarized in Table 20.2.

Table 20.2         Methods of Extracting Indiana	nformation from Mobile Devices
Method	Description
Manual operation via user interface	Examiner manually accesses the phone through the user interface. To ensure that all details are documented and the chain of custody is preserved, this process is normally photographed or videotaped. Only data accessible through the operating system is retrievable. The most basic process.
Logical acquisition via communication port	Logical acquisition methods interact with mobile devices using protocols such as AT commands and OBEX (OBject Exchange), and only extracts data that is accessible through the operating system.
Physical acquisition via communication port or proprietary interface (e.g., Nokia FBUS)	Extracts the memory contents in their entirety through the communications port. Interpreting the extracted binary is dependent on understanding how the phone stores data in memory structures.

(Continued)

(Continued)	
Method	Description
Physical acquisition via JTAG	Uses the JTAG interface to extract the memory contents of the device. Allows the extraction of full binaries. Acquiring digital evidence via the JTAG is less intrusive than relying on the device operating system, but interpreting the extracted binary requires in-depth knowledge of the device.
Physical acquisition via direct memory chip access	The most low-level and potentially complex acquisition method for mobile devices. Involves extracting memory chips from the device and reading the memory structures. Can provide access to all device content, but requires knowledge of interpreting the raw structures. This technique should not be used for cases when the original device must remain operable.

**Table 20.2** Methods of Extracting Information from Mobile Devices

 (Continued)

It is generally advisable to acquire data from a mobile device using two or more of the methods in Table 20.2 in order to compare the results to ensure the information that you are basing your work on is correct.

A manual examination is sometimes sufficient if investigators only need a particular piece of information from the device. Before performing a manual examination of a device, it is advisable to become familiar with its operation using an identical test device. For this reason, and to enable tool testing and tool development, forensic laboratories that specialize in this type of examination maintain an extensive collection of mobile devices. When performing a manual examination, it is important to record all actions taken with device to enable others to assess whether the examination was performed satisfactorily.

### **PRACTITIONER'S TIP**

#### **Overlooking Evidence**

During a manual examination of a mobile device, it is easy to overlook areas of digital evidence because they are new, novel, or simply unfamiliar. For instance, a digital investigator might not realize the significance of an application such as Tigertext (www.tigertext.com) that is designed to exchange secret messages via mobile devices. As a result, the digital investigator might not open the application and review its contents, thus missing digital evidence that could be crucial to the case. To reduce the risk of overlooking evidence on a mobile device, it is important to explore each screen and application methodically and to document the results carefully.

The most common automated method of accessing devices is using a data cable, followed by a wireless means such as Bluetooth. Once you have such access to the device, the next major hurdle is determining the most effective means of extracting data from the device. Some mobile devices support standard AT command access, but this usually only provides access to a limited selection of data. Many mobile devices have proprietary protocols and require manufacturer/developer tools to execute. Logical acquisition provides context for items such as date-time stamps and location within the file system on a mobile device. In some instances, the information retrievable from a data cable is different from the information extractable via Bluetooth, so it may be beneficial to perform logical extraction in different ways to ensure all possible content has been extracted.

The main benefit of acquiring physical memory is that a more complete capture of data is obtained, including deleted items. In addition, physical acquisition methods can work with damaged mobile devices and generally make fewer alterations to the original device while data are being acquired. There are several approaches to acquiring a forensic duplicate of mobile devices at a physical level. Some forensic tools transfer and run an executable commonly called a *software agent* on the mobile device. Alternately, the boot process of some mobile devices can be interrupted, giving access to the system before the main operating system loads and enabling you to interact with the device at a low level via a boot loader. More advanced methods of acquiring physical memory involve accessing mobile devices at a hardware level, either through the JTAG interface or by reading the Flash memory chips directly. However, extracting a full dump of physical memory does not provide the logical structure of the file system, making it necessary to either extract unstructured data or interpret file system information in a raw form.

Best practice guidelines from the 2000 International Organization on Computer Evidence conference (IOCE, 2000) state that phones and other electronic devices should be examined with "methods that minimise loss/change of data." However, acquisition of mobile devices may require some interaction, depending on the type of extraction method used. Manual and logical acquisition methods require some degree of interaction, and physical acquisition methods require either interaction or physical deconstruction. JTAG access may be the best middle ground but requires knowledge of the integrated circuit, which is generally only known to manufacturers. There is no single best method to forensically acquire data from mobile phones.

While logical and physical acquisition methods require the least interaction with the target device, it is often not practical to obtain an exact memory image of a device, both for logistical and technical reasons. Therefore, the phone's (and SIM card's) operating system must be trusted not to alter the memory when read commands are executed. If, in the course of an examination an analyst finds that an acquisition technique has altered data, this must be noted. Ideally, it would be possible to first acquire the full contents of physical memory from a mobile device. This gives access to deleted data, including SMS data, earlier call logs, and IMSI numbers from SIM cards that were previously inserted in the mobile device. In addition, if the user sets a customized lock code for a mobile device, this information can be extracted from a full memory dump and then used to acquire the device logically. Unfortunately, current forensic tools are not able to acquire physical memory from every type of mobile device, and hardware access methods require specialized knowledge and equipment that are not available in many cases. Fortunately, the unlock code for some mobile devices can be obtained or bypassed using forensic tools that acquire logical data from mobile devices. The benefit of acquiring a device logically is that it provides you with additional context of data (i.e., which filename it was associated with) and associated metadata (e.g., when the data were created). For some devices, only the manufacturer's backup utility is currently capable of extracting certain items. For instance, Figure 20.12 shows the Motorola backup utility of iDEN phones obtaining files from a mobile device that could not be acquired using any forensic tools.

My Phone	Phone Memory		Memory	Card	
Total Files: 11 Files Total Size: 803 KB	Name	File Size	Туре	~	
	E Dec03_0004.jpg	8 KB	Image		Refresh V
	E Dec03_0005.jpg	8 KB	Image		
	Lets Meet.gif	18 KB	Image	= 5	
	E Dec03_0001.jpg	8 KB	Image		Open
	Running Late.gif	23 KB	Image		
	I Love You.gif	28 KB	Image		Select A
	E Dec03_0002.jpg	10 KB	Image		
	E Dec03_0003.jpg	8 KB	Image		
	Dec03_0002.3gp	255 KB	Video	~	
	<			>	
My Computer	A1	]	cture Change Lo		Perference Mil
	Download	]	cture Change Lo		Refresh Vi
Fotal Files: 11 Files	C:\Program Files\Motorola	) A\Media Downloader\Pie		cation	
Total Files: 11 Files	C:\Program Files\Motorola Name Dec03_0001.3gp Dec03_0001.jpg	a\Media Downloader\Pio	Туре	cation	Refresh Vi
Fotal Files: 11 Files	C:\Program Files\Motorola Name Dec03_0001.3gp Dec03_0001.jpg Dec03_0002.3gp	A\Media Downloader\Pid File Size 186 KB	Type Video	cation	(Open
Fotal Files: 11 Files	C:\Program Files\Motorola Name Dec03_0001.3gp Dec03_0001.jpg	a\Media Downloader\Pid File Size 186 KB 8 KB	Type Video Image	cation	
Total Files: 11 Files	C:\Program Files\Motorola Name Dec03_0001.3gp Dec03_0001.jpg Dec03_0002.jpg Dec03_0002.jpg Dec03_0002.jpg	A\Media Downloader\Pid File Size 186 KB 8 KB 255 KB	Type Video Image Video	cation	(Open
Total Files: 11 Files	C:\Program Files\Motorola Name Dec03_0001.3gp Dec03_0002.3gp Dec03_0002.jpg Dec03_0002.jpg Dec03_0002.jpg Dec03_0003.jpg	A\Media Downloader\Pid File Size 186 KB 8 KB 255 KB 10 KB 257 KB 8 KB	Type Video Image Video Image	cation	(Open
Total Files: 11 Files	C:\Program Files\Motorola Name Dec03_0001.3gp Dec03_0001.gg Dec03_0002.gg Dec03_0002.gg Dec03_0002.jgg Dec03_0003.jgg Dec03_0003.jgg Dec03_0004.jgg	A\Media Downloader\Pio File Size 186 KB 8 KB 255 KB 10 KB 257 KB 8 KB 8 KB 8 KB	Type Video Image Video Image Video	cation	Open Delete
Total Files: 11 Files Total Size: 803 KB	C:\Program Files\Motorola Name Dec03_0001.3gp Dec03_0002.3gp Dec03_0002.jpg Dec03_0002.jpg Dec03_0002.jpg Dec03_0003.jpg	A\Media Downloader\Pid File Size 186 KB 8 KB 255 KB 10 KB 257 KB 8 KB	Type Video Image Video Image Video Image	cation	Open Delete



iDEN backup.

### **PRACTITIONER'S TIP**

#### Dealing with Password Protection

Many mobile devices permit users to set a password to restrict access to the device. For certain devices, it is possible to bypass or recover such protection. It is generally inadvisable to guess a lock code or passphrase because some mobile devices will wipe their contents after too many failed attempts. Some jurisdictions also provide legislative recourse to acquire passphrases and lock codes from suspects when technical methods are not effective or feasible. Such recourse often requires a court order or warrant.

Be aware that a blank or broken display may simply indicate that the screen is damaged and it may still be possible to extract evidence via cable as shown in Figure 20.13.



FIGURE 20.13 Physical acquisition of broken mobile device using XACT.

### **20.4.1 Mobile Device Forensics Tools**

Forensic tools are in constant development to provide a convenient means of extracting specific data from various mobile devices, typically logically via cable, infrared, and Bluetooth or physically via cable or JTAG. All of these tools function in a similar way, sending commands to the phone and recording responses that contain information stored in the phone's memory. The information that can be extracted using these methods depends on both the connection mechanism and model of the phone. Logical mobile phone acquisition systems interact with the phone operating system to extract data, much in the same way the vendor synchronization systems do. As such, there are limitations to the information retrievable, and only information relevant to the Operating System is available. As such, information potentially relevant in a forensic investigation might not be acquired; information such as deleted items won't be extracted. Mobile phones generally have a baseline of extractable data from such tools; phone address book, call register, SMS and photographs, but additional information is not guaranteed.

The limitation to these forms of applications is that it relies on the assumption that the desktop application and the investigator are assuming that the phone's logic is not making any changes to other areas of the phone's memory. However, this assumption cannot be verified without the source code and circuit schematics of the phone's software and hardware, which are rarely, if ever, publicly available.

There are several commercial forensic tools specifically designed to acquire data from mobile phones. This section introduces some of the more popular commercial tools.

MicroSystemation XRY (http://www.msab.com) is one of the market leaders in mobile device acquisition. MicroSystemation sell products to capture mobile phones and other small-scale devices logically via USB, infrared, and Bluetooth. XRY also has an additional component, XACT, that expands capability by performing physical acquisition via the JTAG interface. XACT also allows for the acquisition of specific models of GPS receiver. Figure 20.14 shows the XRY acquisition interface.

Cellebrite Universal Forensic Extraction Device (UFED) (http://www .cellebrite.com) is a self-contained, portable mobile phone logical acquisition device. The system is self-powered and copies data to a USB disk or to a second phone. Cellebrite UFED was designed in Israel. The Cellebrite UFED is shown in Figure 20.15. Cellebrite also have an additional component, UFED Physical Pro, that allows physical acquisition of mobile phones and other small-scale devices. UFED systems are also available in a field-ready ruggedized form.

Logicube CellDEK (http://www.logicubeforensics.com) is a system designed to acquire data from mobile phones and other small-scale devices such as GPS receivers. CellDEK conducts logical extraction of data via USB, infrared, and Bluetooth.

MOBILedit! Forensic (http://mobiledit.com) is another logical data acquisition tool. MOBILedit! Forensic can be purchased as a software-only tool or as part of a kit including cables and infrared reader.

🗋 cmdLabs-H	ITC \$620	
Summary	General In General informa	formation tion about the device (7 items)
Case Data	Model picture:	Actual picture:
	Attribute	Data
A	Device Name	Manual Selection
Contacts	Used Device Profile	HTC 5620
	Model	T-Mobile Dash
	Revision	4.1.13.34_02.79.90
A	Mobile Id (IMEI)	35563402048540202
Calls	Device Clock	4/29/2009 2:28:48 PM (UTC)
	PC Clock	4/29/2009 12:28:39 AM (UTC)



XRY Interface showing data acquired from a mobile device.



FIGURE 20.15 Cellebrite UFED device. iXAM (http://www.ixam-forensics.com) is a forensic acquisition system specifically for the Apple iPhone and Apple iPod Touch. iXAM acquires data via the USB interface, but has full physical extraction of data. iXAM is a niche system, only providing acquisition of a small number of devices from a single manufacturer. Figure 20.16 shows iXAM acquiring an Apple iPhone.

	iPhone 5	G (n82ap) connected
Serial Nu	mber: 8383592EY7K, [	Date/Time: 1/25/2011 6:31:33 PM (correct)
xhibit Details	Timestamp	Message
Case 1D 201101001	1/25/2011 1:31:16 PM	Forensic Examiner: cmdLabs
	1/25/2011 1:31:16 PM	Forensic Workstation: IR
xhibit 0001	1/25/2011 1:31:16 PM 1/25/2011 1:31:16 PM	Forensic Workstation IP: 127.0.0.1 Operating System: Microsoft Windows NT 5.1.2600 Service Pack 3
Reference	1/25/2011 1:31:16 PM	System Uptime: 00:10:47.5910000
equisition Details	1/25/2011 1:31:16 PM	iXAM <sup>2®</sup> bootloader version 2.0.57 running on device
dev/rdisk0s1 (500.00MB)	1/25/2011 1:31:17 PM	iPhone 3G (n82ap) connected
/dev/rdisk0s2 (14.64GB)	1/25/2011 1:31:17 PM	Device serial number is : 8383592EY7K
	1/25/2011 1:31:17 PM	Device IMEI is : 011742008011300
All Live Data	1/25/2011 1:31:17 PM	Device ECID is : 000001449C090DCD
Images	1/25/2011 1:31:17 PM	Boot Version is 636.66
Video	1/25/2011 1:31:17 PM	BootROM Version is iBoot-385.49
Music	1/25/2011 1:31:17 PM	Querying iPhone for time and date
] Telephony Data	1/25/2011 1:31:17 PM	Device clock set to Tue Jan 25 18:31:33 2011
] PIM Data	1/25/2011 1:31:17 PM	Device clock is correct
E-Mail Data	1/25/2011 1:31:17 PM	Checking partitions on device
Location Data	1/25/2011 1:31:28 PM	Partition /dev/rdisk0s1 registered
] Internet Data ] Captured Images	1/25/2011 1:31:48 PM	Partition /dev/rdisk0s2 registered Software build is Northstar7D11.iPhoneOS
Uploaded Images	1/25/2011 1:31:48 PM 1/25/2011 1:31:48 PM	Software build is Northstar7D11.iPhoneOS Software version is 3.1.2
Application Data	1/25/2011 1:31:48 PM	Software version is 3.1.2
1 oppression para		
ashing Details MD5	•	
RIPEMD160	0	
SHA-1		
T SHA-256		
1 0101-200	<b>↓</b> ]	1

#### **FIGURE 20.16**

Acquisition of iPhone using IXam.

### 20.4.2 Software Agents

Some forensic tools transfer and run an executable commonly called a *software agent* on the mobile device in order to acquire data from the device. Using a software agent has advantages from a forensic perspective because it provides a degree of trust and control over the process. However, if the software agent associated with a forensic tool cannot run on the evidential device, no data will be acquired. If specific files on a mobile device are inaccessible through the operating system, some important information will not be acquired. Finally, running a software agent on the device necessarily alters the device, potentially overwriting some data. However, in certain

cases, the only available option may be to run a software agent in order to acquire data from a specific mobile device. Digital investigators must weigh these issues against the benefits of acquiring some information from a device. In addition, it may be necessary to explain that the acquired digital evidence is trustworthy despite any concerns raised by the use of a software agent on the device.


### 20.4.3 Bootloaders

When a mobile device is powered on, the first code it executes is called a *boot loader*. This code has very basic functionality and is comparable to the BIOS on Intel computers. During normal use of a mobile device, the boot loader simply launches the operating system to enable the user to interact with the device. However, the boot loader can be interrupted during the startup process to prevent the operating system from launching and can then be instructed to execute custom operations. In this way, forensic tools can use the boot loader to gain access to memory on a mobile device.

### 20.4.4 Flasher Boxes

Flasher boxes are devices originally designed to customize the appearance and operation of the operating system on mobile devices. However, by design, Flasher boxes can also dump the contents of physical memory from mobile devices.

The Twister Flasher box shown in Figure 20.17 can read the physical memory from a variety of mobile devices, including many Nokia models. The Twister box interfaces with many Nokia devices via gold-colored contacts on the circuit board, shown above left. Once the correct data cable is connected between the mobile device and Twister box, the Sarasoft software program shown in part above is used to read data from memory using the proprietary Nokia F-Bus protocol.



#### **FIGURE 20.17**

Twister Flasher box can connect to FBUS interface on Nokia device to acquire data using the Sarasoft program.

### 20.4.5 JTAG

JTAG (Joint Action Test Group) refers to the IEEE 1149.1 standard (http:// grouper.ieee.org/groups/1149/1/). The JTAG standard specifies an interface for standardized approaches to test integrated circuits, interconnections between components, and a means of observing and modifying circuit activity during a component's operation (Breeuwsma, 2006). It is a standard feature found in many mobile phones, as it provides manufacturers a low-level interface to the device that is not dependent on the operating system. However, the JTAG specifications for individual phones are not available outside the manufacturer. JTAG is of interest to forensic investigators and analysts, as it can theoretically provide direct access to a mobile phone's memory without any chance of altering it. However, the time and knowledge required to achieve this is substantial-not only requiring an understanding of JTAG for the specific model of phone, but also to reconstruct the resulting binary comprised of the device's memory structures. Despite the limitations in using JTAG as a forensic extraction mechanism, it provides the most common method of physical extraction. JTAG is common across multiple device manufacturers and there are multiple devices that extract memory structures through JTAG.

### 20.4.6 Chip off Extraction

Extracting the memory chips from a phone and reading them directly is by far the most exacting extraction method, but has the advantage of interfacing data in the most direct method. Chip extraction is the most low-level physical extraction method (Breeuwsma et al., 2007).

The output from chip extraction is forensically the cleanest, relying on no intermediate communications systems or on the device in any way. Reading the chip directly returns the memory structures for analysis. However, this approach suffers from the same issues as JTAG extraction, and will return only raw memory structures. Additionally, this is the most complex extraction method and has a failure rate associated. This approach is considered impractical in many situations where evidence may be returned, in cases where there is no guilt established or when prosecution does not occur.

Once extracted, extracted flash chips must be read to extract data. Device programmers are designed to write data to memory chips but can be used to extract data from the chips for forensic purposes. This acquisition method requires the mobile device to be dismantled and chip to be removed and is sometimes referred to as *chip off* processing. It is generally necessary to obtain a socket designed to connect a particular make of chip to the device programmer. There are several commercial device programmers available: Data I/O FlashPAK II (www.dataio.com), Xeltek SuperPro 5000 (http://www.xeltek.com), and BPM Microsystems (http://www.bpmmicro.com).

### 20.5 FORENSIC EXAMINATION AND ANALYSIS OF MOBILE DEVICES

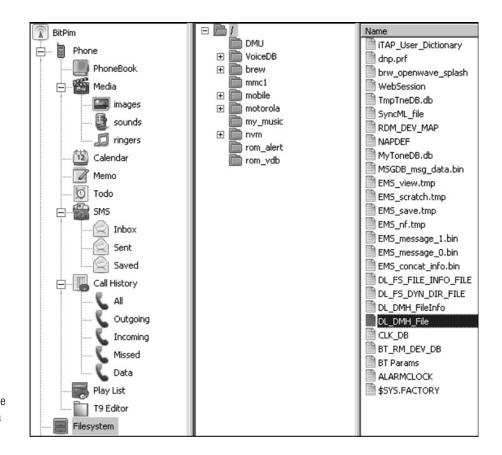
The purpose of performing a forensic examination is to find and extract information related to an investigation, including deleted data. Whether data from a mobile device was acquired logically or physically, the general examination approach is the same as outlined in Chapter 6.

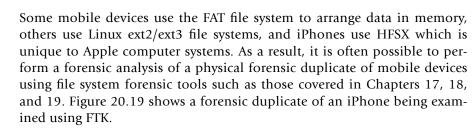
- Survey the available items to become familiar with the main sources of information on the mobile device.
- Recover any deleted items including files, SMS messages, call logs, and multimedia.
- Harvest metadata from active and recovered items such as date-time stamps, file names, and whether messages were read and calls were incoming, outgoing, or missed.
- Conduct a search and methodical inspection of the evidence, including keyword searches for any specific, known details related to the investigation.
- Perform temporal and relational analysis of information extracted from memory, including a timeline of events and link chart.
- Validate important results because even forensic tools have bugs.

When dealing with active data on a baseline mobile device, it may be possible to examine all of the acquired messages, call logs, calendar entries, and other items stored on the device. However, when the complete file system or a full physical memory dump was acquired from a mobile device, it is generally infeasible to examine every file or data fragment stored on the device. In such cases, digital investigators must develop a strategy to find relevant digital evidence. Surveying the acquired data by looking through folders and viewing the contents of files on a mobile device can lead to some useful items and may help with the development of a strategy, but this process is not a substitute for a methodical forensic examination. A strong forensic examination strategy should take into account what is known about the crime and the types of information that are being sought. For example, when there is a specific time period of interest in a case, examining all activities on the mobile device and reconstructing a timeline of events may be an effective strategy. As another example, when digital photographs are of interest in a case, an effective strategy to findings all relevant items on a mobile device may be to employ a combination of file system examination, keyword searching, and file carving.

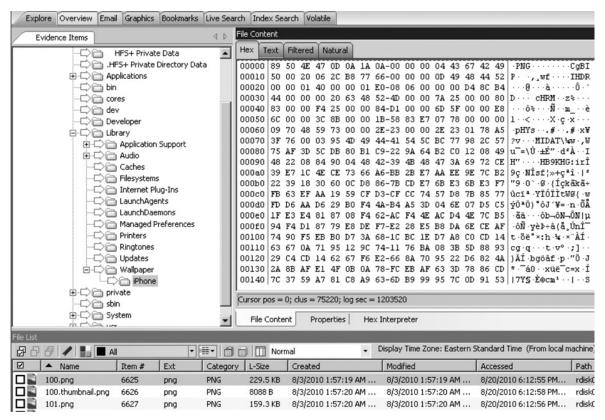
### 20.5.1 File System Examination on Mobile Devices

All mobile devices have some form of file system, ranging from simple, proprietary one to more complex, standard ones. For instance, some Motorola and LG devices run the BREW (Binary Runtime Environment for Wireless) operating system developed by Qualcomm, which has its own file system. The file system on many CDMA devices can be viewed using BitPim as shown in Figure 20.18. However, using BitPim it may not be possible to view datetime stamps associated with files or acquire the entire file system for later examination using other tools. Commercial forensic tools such as Cellebrite can acquire the full logical file system from many mobile devices, including metadata such as date-time stamps.









#### **FIGURE 20.19**



Even when a full copy of physical memory is not possible, for many devices the complete logical file system can be acquired. Although this generally does not include deleted items, it can still provide access to substantial digital evidence including MMS messages, IM fragments, and Web browsing history that are not displayed automatically by forensic tools. In such situations, the forensic examiners must locate the desired information within the file system and interpret it themselves. This is one of the main reasons why it is important for practitioners to have an understanding of the underlying technology and not be overly reliant on automated tools.

As an example, Figure 20.20 shows a file named "MMS937483931.PDU" that was extracted from the file system of an LG mobile device. This file contains an MMS message with a video that can be recovered even after the original video file was deleted from the device. These MMS files start with an SMIL header that includes the name of the attached file, followed by the actual content of the attachment (Casey, 2009).

```
MMS937483931.PDU
```

Offset	
00000000	1 Mapplication/smil  smil Presentation Å" <mms.smil> <smil><head< th=""></head<></smil></mms.smil>
00000040	> <layout><root-layout height="240" width="399"></root-layout><region fit="meet" height="240" id="imag&lt;/td&gt;&lt;/tr&gt;&lt;tr&gt;&lt;th&gt;00000080&lt;/th&gt;&lt;td&gt;e" left="0" top="0" width="320"></region><region< td=""></region<></layout>
000000C0	id="text" width="399" height="0" left="0" top="240" fit="hidden
00000100	"/> <body><par dur="5000ms"><video begin="0ms" end="0ms" region="image" src="092009120&lt;/td&gt;&lt;/tr&gt;&lt;tr&gt;&lt;th&gt;00000140&lt;/th&gt;&lt;td&gt;1a.3g2"></video></par></body>
00000180	1>C[]" video/3gpp2 10920091201a.3g2 10920091201a.3g2 Å"<09200912
000001C0	01a.3g2> ftyp3g2a 3g2a 4 mdat ¶ ÅÞÅžXðáä "9È 50.xÜ
00000200	Đæ +Ë∣IS L "±Í¥- [ )1 -à>T æGªlq®l~÷;Ö¢ÊJ(s ugK Ïÿ±û® ºB S ö
00000240	uLÛ4) #á 6Ö ÁMì²z v V]rN@*O6÷^Ï Ë?[æ³[ ó} r ¼  >ðW S µ «aãZÌ

#### **FIGURE 20.20**

File from an LG mobile device containing an MMS message with a video attachment that can be recovered even after the original video has been deleted from the file system.

### **20.5.2 Data Recovery on Mobile Devices**

When common file systems are used such as FAT, HFS, and ext2/3, it may be possible to recover deleted files using file system forensic tools as discussed in Chapters 17, 18, and 19. For instance, Figure 20.21 shows EnCase being used to recover deleted photographs from a FAT file system on a Samsung mobile device.

Hom	ne [	÷	Entr	ies	U e	Book	mark	s O	64						Name	e		•		0	File						Last /ritte				gical ize	Initialized Size		Starti
둔 Ho	me	00	• Fik	e Ext	tents	- 8	Per	missi	ioi 4		14	1 6	🛛 Ph	oto-	0015	5.jpç	,		07/0	12/05	5 04:	11:4	18PM	1 (	07/02	2/05	04:1	1:48	PM		20,784	20,7	84	2C-C11607
6-00)	2	San	nsun	g					1	• C	15	5 6	Ph	oto-	0016	5.jpg	1		08/0	6/05	5 1 1 :	22:3	2AM	1 0	08/06	6/05	11:2	2:32	AM		12,286	12,2	86	2C-C11615
<u></u> <u> <u> </u> <u> </u></u>											16	5 6	Ph	oto-	0017	,jpç	,		08/0	6/05	5 01:	53:3	2PM	1 0	08/06	6/05	01:5	3:32	PM		16,008	16,0	08	2C-C11621
T			_		/SER				1	10	17	16	Ph	oto-	0018	3.jpg	,		08/2	5/05	5 08:	45:3	OPM	1 0	08/25	5/05	08:4	5:30	PM		12,356	12,3	56	2C-C11628
			_	-	p_te	mp					18	3 6	则 Ph	oto-	0019	.jpg	1		08/2	7/05	5 09:	18:3	OAM	1 0	08/27	/05	09:1	8:30	AM		13,988	13,9	88	2C-C11637
			D								19	9 6	R Ph	oto-	0020	). ipc			08/3	0/05	5 11:	41:3		1 0	08/30	)/05	11:4	1:30	AM		20,528	20,5	28	2C-C11654
				MAIL						1 c	20	-	月 Ph						08/3						08/3	/05	01:1	6:30	PM		16,242	16.2	42	2C-C11662
				AGE	:5					1 C	-		則 Ph				· · · ·		08/3									6:30			16,246			2C-C11668
			3/								-	-	3 Ph						08/3									6:30			12,696			2C-C11676
			M		edia						23	-	A Ph						08/3									7:30			15,144			2C-C11682
T T					FAUL						24	-	则 Ph				·		08/3	-								7:30			11,880			2C-C11688
					AGES					ľ		-	3 Ph						08/3									7:30			15,876			2C-C11692
	T						ded i	nage	s	ľ	-	-	⊋Ph ]] Ph				· · ·		08/3									7:30			15,676			2C-C11692
		Τ -		_	my p						-	-	~													•								
					<u>э</u> т				-	비는	27	-	) Ph				-		08/3									9:30			16,740			2C-C9844
		6-0		0	PHO	TOS				H	28	-	Ph Ph						08/3									9:30			16,090			2C-C11647
			-D	26	) TI	HUM	в				2	-	3 Ph						08/3	-								2:30			6,812			2C-C11675
	H	DC	10	MU	SIC						30	-	8 Ph						09/0									9:30			10,426			2C-C11708
	H	DC		PL4	AYLIS	5T					31		🛛 Ph				2		09/0	13/05	5 09:	35:3	BOAM			3/05	09:3	5:30	AM		14,272	14,2	72	2C-C11712
	¢-	DD	10	50	UND	S					1		D	•												í.								
Text	Q.	]не	×	D	oc (	E) TI	rans	ript		Picto	Jre		Report	rt [		onso	le	10	Detai	ls lá	1 o	utpu	t []	Lo	ck	J c	ode	bage		2299				
000025 2	20	20	20	20	20	20	20	20	20	20	10	18	CA	48	70	41	32	41	32	00	00	4A	70	41	32	25	00	00			- · ÊJ	pA2A2 · · Jp	A21	
		00	28	28	20	20	20	20	20	20	20	20	20	10	18	7F	4A	70	41	32	41	32	00	00	4Å	70	41	32	···.	•		JpA2A2		AC -
005824 0 0087FF F	00	00	00	00	00	ES	67	00	00	00	FF	FF 68	FF	FF 6F	FF	FF	OF	00 6F	C4	FF	FF	FF C4	FF	FF	FF	FF	FF 30	FF	\$			99. A9999		
	00	31	00	28	00	00	00	6A	00	70	00	ES		4F	54	4F	2D	78	31	4A	50	47	40	10	1E	CF	96	SD				TO-~1JPG8		
	BD	32	00	00	CF	96	8D	32	94	26	CA	OD	00	00	E5	67	00	00	00	FF	FF	FF	FF	FF	FF	OF	00	64		·I-12		åg···ÿÿÿÿ		
0174 FF F	FF	FF	FF	FF	FF	FF	FF	FF	FF	FF	FF	00		FF	FF	FF	FF	E5	50	00	68	00	6F	00	74	00	6F		<u>ŸŸŸ</u> Ÿ	<u>99999</u>		ÿÿÿäP ·h ·o		
-		64	2D	00	30	00	30	00	30	00	32	00	2E	00	00	00	6A	00	70	00	E5	48	4F	54	4F	2D	78					··j ·p ·åH0		
02324A S	50	47	00	10	09	C4	66	92	32	92	32	00	00	C4	66	92	32	ZB	26	56	OF	00	00	ES	67	00	00	00	JPG .			f'2+6V	āg	
	58	00	FF 6F	90	11	01	00 6F	04	OF	PF 00	FF 04	FF 2D	FF	30	FF	30	PF 00	30	FF 00	33	00	00 2 E	PF 00	FF 00	PF 00	FF	E5 00	50	AAAA			99999999 · ·9	333	ar
029000 6 031900 E					4F		5F 7E												95													\$Š=2=2 · · \$		
										-0	. /									- fa				245	2.0	- fa			1			7 6 6 Y		

#### **FIGURE 20.21**

Deleted photographs recovered from the reconstructed FAT file system in a physical memory dump of a Samsung mobile device.

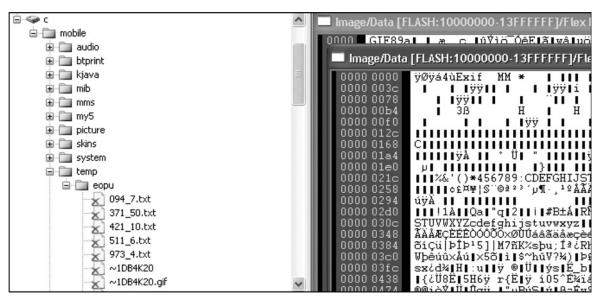
In addition, items such as MMS messages that have been deleted may be recoverable as shown in Figure 20.22 using Cellebrite Physical. The deleted file containing an MMS message is marked with an "X" in the bottom left of the screen, and the contents of these files can be viewed as shown on the right of the screen. As seen in the previous section, these MMS files start with an SMIL header that includes the name of the attached file, followed by the actual content of the attachment.

	🖡 🖉 mms20900	026.mms	We	lcome	Y	Extra	action	n Sumi	mary	Y	SMS	5 - Te:	xt Mes	sages	s (51)	P	Call L	.og (90) Images (76)
	Hex View File I				-													
	- 🖬 🗅 👰 🖧				1													
Extraction Summary	00000154	20 2F	3E	0A	ЗC	72	65	67	69	6F	6E	20	69	64	ЗD	22	50	/>. <region 1<="" id="P&lt;/td&gt;&lt;/tr&gt;&lt;tr&gt;&lt;td&gt;MCU(24800000-26000000) bin&lt;/td&gt;&lt;td&gt;00000165&lt;/td&gt;&lt;td&gt;69 63&lt;/td&gt;&lt;td&gt;&lt;/td&gt;&lt;td&gt;65&lt;/td&gt;&lt;td&gt;67&lt;/td&gt;&lt;td&gt;22&lt;/td&gt;&lt;td&gt;20&lt;/td&gt;&lt;td&gt;74&lt;/td&gt;&lt;td&gt;6F&lt;/td&gt;&lt;td&gt;70&lt;/td&gt;&lt;td&gt;ЗD&lt;/td&gt;&lt;td&gt;22&lt;/td&gt;&lt;td&gt;30&lt;/td&gt;&lt;td&gt;25&lt;/td&gt;&lt;td&gt;22&lt;/td&gt;&lt;td&gt;20&lt;/td&gt;&lt;td&gt;6C&lt;/td&gt;&lt;td&gt;icReg" td="" top="0%"></region>
🖻 🖶 Samsung FS	00000176	65 66						22	20	68	65	69	67	68	74	ЗD		eft="0%" height="
- C_FSDB	00000187	31 30					77	69		74	68	ЗD		31	30	30		100%" width="100%
E- FFS	00000198	22 20					22	68	69	64	64	65	6E	22	20	2F		" fit="hidden" />
- D J_FSDB	000001A9	0A 30								ЗE	0A	3C	2F	68	65		64	..
I JAVA	000001BA	3E 0A			6F					3C	70	61		20	64			>. <body>.<par dur<="" td=""></par></body>
	000001CB	3D 22					30			22	3E	0A		69	6D			="10000ms">. <img< td=""></img<>
B-□ M_FSDB	000001DC	73 72			22			64		33	30	36		20	72		67	src="cid:306" reg
E- MMS	000001ED	69 6F					69		52	65	67	22	20	2F	3E		3C	ion="PicReg" />.<
	000001FE	2F 70							62	6F	64	79	3E	0A	3C			/par>..
	0000020F	6D 69					E1		13	9E	85	30	38	30	39			mil>Cr080907
	00000220	5F 31 37 5F					2E 32		70 6A	67 70	00 67	8E 00	30 AE	38	30	39		_15432.jpg08090
	00000231	38 30							34	33	32	2E		70		00		7_15432.jpg0 80907 15432.jpg
mms20900004.mms	00000253	22 30								FF	52 E1	4E	6A	45	78		66	"<306>NjExif
	00000264	00 00			00		00	00	00	08	00	08	01	OF	00	02		MM. *
	00000275	00 00								00	02	00			0E			
	00000286	00 78							00	01	00	01	00	00	01			.×
mms20900007.mms	00000297	05 00							86	01	1B	00	0.5	00	00			
	000002A8	00 00			01				00	00	00	01	00	02	00			
mms20900009.mms	00000289	13 00					01		01	00	00	87	69	00	04			i
	000002CA	00 01							01	BE	4 D	6F	74	6F	72	6F		Motorol
	000002DB	61 00					20	4D	65	67	61	70	69	78	65			a1.3 Megapixel.
000	000002EC	00 00	00	48	00	00	00	01	00	00	00	48	00	00	00	01	00	H
mms20900012.mms	000002FD	11 82	9A	00	05	00	00	00	01	00	00	01	68	90	00	00	07	h
📰 mms20900013.mms	0000030E	00 00	00	04	30	32	32	30	90	03	00	02	00	00	00	14	00	0220
mms20900014.mms	0000031F	00 01	70	90	04	00	02	00	00	00	14	00	00	01	84	91	01	p
	00000330	00 07	00	00	00	04	01	02	03	00	92	09	00	03	00	00	00	
	00000341	01 00	00	00	00	AO	00	00	07	00	00	00	04	30	31	30	30	0100
	00000352	A0 01	00	03	00	00	00	01	00	01	00	00	AO	02	00	04	00	
mms20900018.mms	00000363	00 00	01	00	00	02	80	AO	03	00	04	00	00	00	01	00	00	
	00000374	01 E0	AO	05	00	04	00	00	00	01	00	00	01	AO	A4	01	00	
	00000385	03 00	00	00	01	00	00	00	00	A4	02	00	03	00	00	00	01	
📰 mms20900020.mms	00000396	00 00	00	00	A4	03	00	03	00	00	00	01	00	01	00	00	A4	
	000003A7	04 00			00		01			01	98	A4	06	00	03	00	00	
mms20900022.mms	000003B8	00 01						0C		03	00	00		01	00	00		
	00000309	00 00						00			00	00		32	30	30		
mms20900024.mms	000003DA	3A 30	38	3A	30	39	20	32	32	ЗA	34	34	ЗA	31	32	00	32	:08:09 22:44:12.2
	Highlights (0 resu	lts]																the second s
	Find:	_	K	0	(a)													
[2] mms20900026.mms		10		-	122			_		_	-	_		-				

#### **FIGURE 20.22**

Deleted MMS message being recovered from a physical memory dump of a Samsung device using Cellebrite Physical.

As another example of how deleted files can be useful in a forensic context, when files are opened on some Motorola mobile devices a temporary artifact is created and subsequently deleted. If such items can be recovered as shown in Figure 20.23, they can contain information that is no longer present elsewhere on the mobile device and they can provide evidence that particular information was viewed on the device.



#### **FIGURE 20.23**

Deleted file being recovered from a Motorola device using XACT.

The abstraction layers and wear-leveling associated with Flash memory can make data recovery from mobile devices more difficult, but advances are being made in both commercial and open source forensic tools. For instance, the winning submission for the DFRWS2010 Forensic Challenge provides a technical analysis of data structures found in memory dump from a Sony Ericsson K800i mobile device (www.dfrws.org). The Digital Forensic Framework plug-in that was developed in this submission to recover wear-leveling tables enables a forensic analyst to reconstruct the most recent flash abstraction layer, as well as past states of the device if they still exist in memory. Once the desired state of memory has been reconstructed, the DFF tool can be used to view various states of the file system, including metadata associated with files, folders, and deleted items as shown in Figure 20.24.

nodebrowser K800i-Recover							
debrowser							
View	al 💌 🗌 Sho	w attributes					
Name	<b>^</b>	Name	Size	Accessed time	Changed time	Modified time	Modu
<ul> <li>SonyEricsson_K800i_NAND_NAND512R3A.bin</li> <li>k800-base</li> </ul>	def_a	cc.dat	691	4/4/2010 12:00:00 AM	12:00:00 AM	4/4/2010 8:58:54 AM	Fat File System
4 🤳 fullfs	J_ELCO	DM~5	0	3/16/2010 12:00:00 AM	12:00:00 AM	3/16/2010 12:18:56 PM	Fat File System
<ul> <li>partition</li> <li>k800-dfrws-eval1</li> </ul>	≡ 🦪 SA gr	nail	0	3/16/2010 12:00:00 AM	12:00:00 AM	3/16/2010 12:20:02 PM	Fat File System
<ul> <li>part_tpa/settings/ui/bgim/cache</li> <li>partition</li> </ul>	J. Mv		0	3/29/2010 12:00:00 AM	12:00:00 AM	3/29/2010 10:49:48 AM	Fat File System
a 🧾 part1							
Fat File System part_ifs							
<ul> <li>part_system</li> <li>partition</li> </ul>							
a parti							
<ul> <li>Fat File System</li> </ul>							
wap profile							
a 🚽 settings							
d messaging cb							
a email							
Mv mms							
temp	-						

### **FIGURE 20.24**

File system, including deleted items, reconstructed from a physical memory dump of a Sony Ericsson mobile device using DFF.

### PRACTITIONER'S TIP

#### Tool Validation

Given the complexity of recovering deleted items from Flash memory of mobile devices, it is generally advisable to validate important results. There are various approaches to validating results, including performing a manual examination and comparing the results of logical and physical acquisitions.

Many smart phones use SQLite databases to store information, including iPhone, Android, and Palm. Figure 20.25 shows the contents of a SQLite database from a Palm device running webOS. Even after items have been deleted from a smart phone, the contents may still exist in the SQLite database file. Although the deleted entry may not be visible using a SQLite browser, it can be recovered by examining the database file in a hexadecimal viewer (Reference Casey E, Cheval A, Lee JY, Oxley D, Song YJ (2011), "Forensic Acquisition and Analysis of Palm webOS on Mobile Devices," Digital Investigation (in press)).

#### 36 CHAPTER 20: Digital Evidence on Mobile Devices

Name Type NN PK Default Value	(m #2) .				
Vame Type NN PK Default Value	Com_pair	_pim_Fo	IderEntry		
⊕- @ com_palm_pim_Contact	1				
E-all com palm pim Contact sync delete					
E- a com_palm_pim_ContactPoint					
E a com_palm_pim_ContactUrl					
com_palm_pim_FolderEntry	deviceTime A	m	messageText	summary	previewText
com palm pim FolderEntry_sync_delete	1268428160343	SMS	Test message		
Compain_point_folderentry_sync_belete	1268507286137	SMS	Thisisatest		
		SMS SMS	Thisisatest Outgoingmessage		
E- I com_palm_pim_Location	1268507286137			Access Gmail o	The days of needing your computer to get to your inbox are
com_palm_pim_Location     Gen galm_pim_Memo	1268507286137 1268507340875				The days of needing your computer to get to your inbox are I You can import your contacts and mail from Yahool. Hotmail.
⊕ - 翻 com_palm_pim_Location ⊕ - 翻 com_palm_pim_Memo ⊕ 翻 com_palm_pim_Memo_sync_delete	1268507286137 1268507340875 1268507556033			Access Gmail o Import your co Customize Gmai	The days of needing your computer to get to your inbox are You can import your contacts and mail from Yahool, Hotmail, To spice up our inbox with colors and themes, check out the

### **FIGURE 20.25A**

Records in a SQLite database viewed with browser.

Offset	
00209472	
00209536	III N '#
00209600	G∎{ ; #' 'Xýë, 'Xõ "Incomingemail Davi
00209664	d Smith G 70 Thisisaninboundemail - David("Sat, 13 Mar
00209728	2010 14:16:38 -0500" "Incomingemail" (("David Smith' NIL "david.
00209792	smith" "gmail.com")) (("David Smith" NIL "david.smith" "gmai
00209856	1.com")) (("David Smith" NIL "david.smith" "gma ! A IIII M

#### **FIGURE 20.25B**

Raw record data in SQLite database viewed using a hex viewer.

Some mobile devices use proprietary file formats to store information, and these may contain deleted data similar to that described in SQLite databases. For instance, Windows Mobile devices store communications in a Microsoft proprietary embedded database named cemail.vol, which can retain deleted items (Casey, Bann, & Doyle, 2009).

### 20.5.3 Data Formats on Mobile Devices

Mobile devices store data in a variety of formats. In order to interpret data on mobile devices and verify important results at a low level, digital forensic investigators require some understanding of these formats. In addition to understanding binary and hexadecimal numbers, practitioners must be intimately familiar with how these numbers correspond with ASCII and Unicode characters as discussed in Chapter 15.

A peculiarity of mobile devices is that they store SMS messages not in ASCII but using a 7-bit alphabet. For instance, Figure 20.26 shows the results of a keyword search for a specific deleted SMS message in physical memory acquired from a Motorola Z3 device. The SMS message contained the text "We are down one" and multiple copies were found in the memory dump, as shown in the

bottom panel of the above screenshot. Observe that the keyword search had to be performed using 7-bit encoding and that the text of the message is not visible in readable form when viewed using a hex viewer (see highlighted data in top right corner of Figure 20.26).

*	, • • • • <b>•</b>	₹	<b>•</b> •	1 1 4	+ +			
Project				Image/D	ata [FLASH:1000000-13FFFFFF]/Fl	lex Partition 1ac00	nn - 3f6nnn	
x *								
× *	바라바라 바라바라 바라바라 바라바라 바라바라 바라 바라 바라 바라 바라	lock: 1e01a70, 256 lock: 1e01bf0, 256 lock: 1e01070, 256 lock: 1e0270, 256 lock: 1e02570, 128 lock: 1e02570, 128 lock: 1e02570, 128 lock: 1e0270, 640 lock: 1e0270, 128 lock: 1e0277, 128 lock: 1e03770, 128 lock: 1e03370, 384 lock: 1e03370, 128 lock: 1e03370, 128 lock: 1e03570, 128 lock: 1e03570, 128 lock: 1e03570, 640 lock: 1e03770, 640 lock: 1e03670, 640 lock: 1e03670, 128 lock: 1e03670, 128	Find All	a d d a a a a a a a a a a a a a a a a a	300       Å7 ED 65 50 BE 4C 07 BS         401       E1 75 19 14 06 D1 C3 F8         350       00 00 00 00 00 00 00 00 00 00         160       00 00 00 00 00 00 00 00 00         170       00 00 00 00 00 00 00 00 00 00         180       00 00 00 00 00 00 00 00 00         180       00 00 00 00 00 00 00 00 00         180       00 00 00 00 00 00 00 00 00         180       00 00 00 00 00 00 00 00 00         180       00 00 00 00 00 00 00 00 00         180       00 00 00 00 00 00 00 00 00         180       00 00 00 00 00 00 00 00 00         180       00 00 00 00 00 00 00 00 00         180       00 00 00 00 00 00 00 00 00 00         180       00 00 00 00 00 00 00 00 00 00         180       00 00 00 00 00 00 00 00 00 00 00         180       00 00 00 00 00 00 00 00 00 00 00 00         180       00 00 00 00 00 00 00 00 00 00 00 00         180       00 00 00 00 00 00 00 00 00 00 00 00 00	FFFJ/Flex         Partitio           D7         32         28         2C         2F           1C         14         76         93         41           9E         97         92         95         5E           9E         92         92         95         5E           94         0E         04         000         00	1 1 ac0000 - 33 C8 EF 59 53 1B 18 44 96 36 83 E8 10 00 00 10	
•	÷	1 1 1 01070 110	TON.	Inc ac acim		_		
Project Project No	ode Q Value Q	String	Format	GSM No Cas	e (7 bit packed)	•		
Find Results								
Position	Length	Information			File Name			
8	14	GSM 7 bit packed	no case -	shifted 0 bit(s)				
8	14	GSM 7 bit packed						
8	14	GSM 7 bit packed	no case -	shifted 0 bit(s)	Block: 1e01870, 256			
8	14	GSM 7 bit packed	no case -	shifted 0 bit(s)	Block: 1fd56f0, 256			
8	14	GSM 7 bit packed	no case -	shifted 0 bit(s)	Block: 1fd5470, 384			
8	14	GSM 7 bit packed	no case -	shifted 0 bit(s)	Block: 1fd3a70, 384			
8	14	GSM 7 bit packed	no case -	shifted 0 bit(s)	Block: 1fd37f0, 384			
8	14	GSM 7 bit packed	no case -	shifted 0 bit(s)	Block: 1fd35f0, 384			
8	14	GSM 7 bit packed	no case -	shifted 0 bit(s)	Block: 1fd3370, 384			
Ready								CAP NUM SCRL .:

### **FIGURE 20.26**

Deleted SMS messages recovered from physical memory dump of Motorola Z3 device by keyword searching for a 7-bit encoded string.

Certain data on mobile devices, particularly phone numbers, are stored in nibble reversed format. This means that each byte in the number is stored in reverse order. For instance, the phone number 12036452774 is 2130462577F4 in nibble reversed format (where the F is padding).

To complicate matters, some mobile devices (e.g., Motorola) store some data in big-endian format, with the most significant bit first. This basically means that the entire data structure is stored in the opposite order than on a little-endian system. For instance, a little-endian UNIX date-time stamp C7 BE FE 49, which equates to May 4, 2009, at 10:09:11 AM, would be stored as 49 FE BE C7 on a Motorola device.

In addition to these various data formats, mobile devices use specific data structures to represent call logs and other information. Researchers and tool developers are delving into such data structures to help digital investigators extract more useful data and correctly interpret the information they obtain correctly. For instance, as noted in the previous section, Windows Mobile devices store communications in Microsoft proprietary embedded databases. The structure of these embedded databases has been explored by several digital forensic researchers and tools have been developed to extract information from these database files (Casey, Bann, & Doyle, 2009; Klaver, 2009; Rehault, 2010). For more instruction on forensic examination and analysis of mobile devices, see the cmdLabs Web site (http://www.cmdlabs.com).

### 20.6 FORENSIC ACQUISITION AND EXAMINATION OF SIM CARDS

When conducting forensic examinations of GSM/UMTS mobile devices, it is also important to inspect the contents of associated SIM cards. In some cases, there might be multiple SIM cards that an individual uses in different countries or for different purposes. Some devices function with dual SIM cards. In addition, the storage capacity and utilization of USIM cards is increasing and may contain substantial amounts of relevant information. Furthermore, when a user deletes items from a SIM card, some devices will leave remnants of deleted data on the card like SMS messages.

The hierarchical storage structure of a SIM card is relatively straightforward, and the content of each file is defined in the GSM Technical Specification (GSM 11.11). There is one master file that contains references to all other files on the SIM card. Each file is addressed using a unique two-byte hexadecimal value, with the first byte indicating whether it is a master file, dedicated file, or elementary file:

- 3F = Master file (MF)
- 7F = Dedicated file (DF)
- 2F = Elementary file under the master file
- 6F = Elementary file under a dedicated file

The technical specification designates some files with common names. For instance, the 3F00:7F10 directory is named DFTELECOM, and contains service-related information, including user-created data like SMS messages and last numbers dialed. The 3F00:7F20 directory is named DFGSM, and contains network-related information for GSM 900 MHz band operation (DFDCS1800 contains information for 1800 MHz band operation). Similarly, some Elementary Files have common names. For example, 3F00:2FE2 is named EFICCID (stores the ICC-ID) and 3F00:7F20:6F07 is named EFIMSI (stores the IMSI).

There are many tools for extracting data from SIM cards, including TULP2G (http:// tulp2g.sourceforge.net/), developed by the Netherlands Forensic Institute and made freely available. Although, the tool is generally limited to second-generation technologies, it has been updated to extract information from third-generation SIM cards. To use TULP2G to acquire data from a SIM card, first open the SIM Investigation profile, select the Investigation tab, and Run the SIM plug-in to extract data from card.

The types of information that may be available on a SIM card are listed in Table 20.3. This includes the location area identifier (LAI), which is stored in EFLOCI (7F20:6F7E), providing the country, network, and location area identifier. Each time a mobile device moves to a new area, the LAI information is updated on the SIM card. Location information may also be available when the GPRS mobile data service is used. The EFLOCIGPRS (7F20:6F53) contains GPRS Routing Area Information similar to the LAI information as shown in Figure 20.27 using Paraben's Device Seizure software.

Table 20.3         Selection of Information that can be Stored on SIM Cards										
Description	Location									
SMS	7F10:6F3C									
MSISDN	7F10:6F40									
Last Dialed Numbers (LDN)	7F10:6F44									
Abbreviated Dial Numbers (ADN)	7F10:6F3A									
IMSI	7F20:6F07									
LOCI	7F20:6F7E									
LOCIGPRS	7F20:6F53									

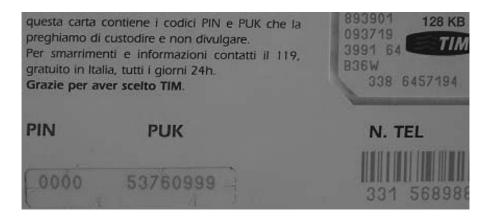
Case 4	×		Grid			
Items	-	ř	Name	Value		
GSM SIM Card [0/475]     GSM SIM Abbreviated Dialing Numbers [2]     GSM SIM Fixed Dialing Numbers [1]			Packet Temporary Mobile Subscriber Identity (TMSI) Packet TMSI signature value	d5 12 d4 57 ff ff ff 310041 - United State		
Given SIM Last Number Dialed [1]     Given SIM Service Dialing Numbers [1]	_		Routing Area Identifier (RAI) network code           Routing Area Identifier (RAI) location area code           RAI routing area code	1b 74 65		
G Short Messages [1]     G Sint IMSI [1]     G Sint Sinter [0/469]	111	E	Routing Area Update Status	updated		
File System [0/468]      G    G    MF [13/468]      G    G    DF_TELECOM [22/39]      D    DF_GSM [165]						

#### **FIGURE 20.27**

Information extracted from a SIM card using Paraben Device Seizure.

### 20.6.1 SIM Security

As with mobile devices, security codes can be a barrier to acquiring data from SIM cards. Therefore, it is important to understand how such security protection can be overcome. Users can set a personal identification number (PIN) to restrict access to their SIM card. Brute force attacks against the PIN are generally ineffective unless the manufacturer default was never reset by the user, because three failed PIN attempts will result in the SIM being locked. Fortunately, some phones have a PIN unblocking key (PUK) in their documentation as shown in Figure 20.28, and many network service providers (NSP) can provide the PUK to get around the PIN or to access a locked SIM card.



#### **FIGURE 20.28**

Original documentation associated with SIM card contains PLIK.

With the proper legal authorization and NSP contact, forensic investigators may be able to obtain a PUK in a matter of minutes. However, not all NSPs retain the PUK for the SIM cards they sell, and in some situations it may not be feasible to involve the NSP.

### 20.7 INVESTIGATIVE RECONSTRUCTION USING MOBILE DEVICES

Given the variety of information that mobile devices contain about peoples' communications, movements, and online activities, these sources of digital evidence can be instrumental in helping digital investigators reconstruct events surrounding a crime. The primary methods covered in Chapter 6 for performing investigative reconstruction are presented here in the context of mobile devices.

### 20.7.1 Temporal Analysis

One of the most common forms of temporal analysis is creating a timeline of events to gain a greater understanding of what occurred around the time of a crime and to help investigators identify patterns and gaps, potentially leading to other sources of evidence. Given the variety and potentially large quantity of temporal information on mobile devices, it is a good practice to maintain a timeline as events are uncovered to ensure that nothing is overlooked and that important events become apparent promptly. There are other approaches to analyzing temporal data, such as plotting them in a histogram to find repeated events or periods of highest activity.

When multiple sources of information are being correlated, temporal analysis may tie events together based on coincidental timing of their occurrence. For instance, location-based evidence may place the suspect at the scene of a crime at the exact time the offense occurred. As such, combining details from the various forms of analysis can lead to detailed reconstruction of who did what, when, and where.

### **20.7.2 Relational Analysis**

A full relational analysis can include the geographic location of mobile devices and the associated users, as well as any communication/transaction that occurred between them. In a major crime investigation involving a large group of people and devices, creating a detailed relational analysis—where each party was located and how they interacted—can reveal a crucial relationship.

GPS-enabled mobile devices and SatNav systems may store waypoints and other GPS coordinates in a file format that can be imported into mapping tools as shown in Figure 20.29. Google Earth has a feature to import location information, and a standalone tool for plotting various GPS coordinate files on a map is PoiEdit (www.poiedit.com).



#### **FIGURE 20.29**

Waypoints extracted from a Garmin SatNav device plotted on a map using flags as markers. Another form of relational analysis is determining how one item of evidence relates to another. This form of analysis is often called evaluation of source, and may reveal the location origin of an item of evidence, the mobile device used to create the evidentiary item, or that the evidentiary item was once part of a particular mobile device. For example, relational questions in a child exploitation case might include: Was a particular mobile device used to take evidential digital photographs? Where were the photos taken? Was the suspect's SIM card ever placed in the mobile device?

### 20.7.3 Functional Analysis

Forensic examiners perform a functional analysis to determine how a particular function or program on a mobile device works and how the device was configured at the time of the crime. This type of analysis can be performed using emulation software or a physical test device (Murphy, 2009).

The aim of this type of analysis is to gain a better understanding of a crime or a piece of digital evidence. Malware forensics is another example of functional analysis that may be necessary when a mobile device has been misused.

### 20.8 FUTURE TRENDS

Digital Forensics is a reactive field, and as such future trends in mobile phone analysis are largely dependent on trends in the mobile phone industry. Phones are becoming much more capable, and while there remains a market for phones with only basic functionality, phones with greater functionality are the expanding market. The term smart phone is ceasing to be relevant as it becomes the standard. For forensic investigators and analysts, this is positive for two reasons: phones will have greater capability and hence will contain more potential evidence, and the industry is stabilizing to a smaller number of core operating system platforms.

The proliferation of high-end smart phones in both the consumer and commercial sectors will ultimately have an impact on forensic investigation. The increased capacity of phones will require greater analysis on a per-device basis but can provide greater insight. Mobile phones are a data store largely abstracted away from individual users and are less likely to be altered or tampered with.

The number of mobile phone and device operating systems is consolidating to a discrete group, largely independent of the hardware. This will aid data extraction and analysis in reduced learning curves for different devices as well as a greater understanding of what can be extracted for each platform. The need to reverse-engineer the idiosyncrasies found in custom operating systems or individual implementations will decrease over time.

The future of mobile phone and device forensic analysis will, to a greater degree, involve the reverse-engineering of third party applications. Such applications are platform-dependent, written either with native SDKs or through third-party tool sets, and have differing access to the underlying operating system. Understanding the capability and intent of third-party applications may be vital to forensic analysts in certain circumstances, as they may be malicious in nature, indirectly facilitate crime, provide communication mechanisms outside of standard on-phone systems, or store data of forensic value (either locally or on externally hosted servers). Third-party applications are also likely gateways to cloud services, which are increasingly catering to mobile devices. The forensic implications of cloud computing are beyond the scope of this work, but you must be aware of both their existence and the idea that evidence exists beyond the device itself.

Low-end phones with basic functionality will continue to exist in significant numbers. From a digital forensic perspective, these phones are cheap and disposable, and it is difficult to attribute ownership. Such analysis needs greater scalability in analysis, for situations where an individual may control multiple phones, multiple groups control a single phone, and for large-scale social network analysis.

Current links between workstations and notebook computers and phones almost exclusively view the phone as a satellite device. Improved connectivity between phones and other data sources may alter this and provide greater links between connected systems.

By far the most obvious trend is that mobile devices will continue to be important in forensic analysis and have a large role in both civil and criminal investigations.

## 20.8 SUMMARY

There are a growing number of mobile devices for personal organization and communication, many with access to the Internet. These devices can be a source of digital evidence in any crime, containing personal information about an individual, including photographs, passwords, and other useful data, or showing where individuals were at a specific time and with whom they were communicating. The information they contain can also be an instrumentality of a crime when they are used to steal intellectual property or create and disseminate child pornography. These devices can be an instrumentality of a crime when used to eavesdrop on wireless network traffic. In recent years, it has become routine for investigators to collect mobile devices as evidence. Embedded systems are a challenging source of evidence because the data on them is volatile and different tools are needed to process different devices. Currently tools and training in this area are limited but, given the rapid increase in their use, this is likely to become one of the largest growth areas in the field of digital evidence examination.

### REFERENCES

- Borland, S. (2008, February 2008). "Happy slap" girl facing jail after conviction. *The Telegraph*. Available from http://www.telegraph.co.uk/news/uknews/1578776/Happy-slap-girl-facing-jail-after-conviction.html.
- Breeuwsma, M. (2006). Forensic imaging of embedded systems using JTAG. Digital Investigation.
- Breeuwsma, M., de Jongh, M., Klaver, C., van der Knjiff, R., & Roeloffs, M. (2007). Forensic data recovery from flash memory. *Small Scale Digital Device Forensics Journal*, 1(1). Available from www .ssddfj.org/papers/SSDDFJ\_V1\_1\_Breeuwsma\_et\_al.pdf.
- Casey, E. (2009). Delving into mobile device file systems. Available from http://blog.cmdlabs.com/ category/http://blog.cmdlabs.com/2009/12/10/delving-into-mobile-device-file-systems/.
- Casey, E., Bann, M., & Doyle, J. (2009). Introduction to windows mobile forensics. Digital Investigation, 6(3-4).
- Conrad, C. (2010, October 3). Cell phones cause hang-up for police to track drug deals. Mail Tribune. Available from http://www.mailtribune.com/apps/pbcs.dll/article?AID=/20101003/ NEWS/10030336/-1/MARKET.
- Jones, A. (2008, January 21–23). Keynote speech. In: First International Conference on Forensic Applications and Techniques in Telecommunications, Information and Multimedia, Adelaide, Australia.
- Klaver, C. (2009). Windows mobile advanced forensics. Digital Investigation, 6(3-4).
- Koschade, S. (2006). A social network analysis of Jemaah Islamiyah: The applications to counterterrorism and intelligence. *Studies in Conflict and Terrorism*.
- Krueger, C. (2011, February 11). Man found guilty of lesser charge in murder recorded on cell phone.

St. Petersburg Times.

- Mislan, R., Casey, E., & Kessler, G. (2010). The growing need for on-scene triage of mobile devices. *Journal of Digital Investigation*, 6.
- Moore, H. D. (2007, September 25). A root shell in my pocket (and maybe yours). Available from http://blog.metasploit.com/2007/09/root-shell-in-my-pocket-and-maybe-yours.html.
- Murphy, C. (2009). The fraternal clone method for CDMA cell phones. Small Scale Digital Device Forensics Journal, 3(1). Available from http://www.ssddfj.org/papers/SSDDFJ\_V3\_1\_Murphy .pdf.
- Rehault, F. (2010). Windows mobile advanced forensics: An alternative to existing tools. *Journal of Digital Investigation*, 7(1–2).
- Wilson, C. (2006). Improvised Explosive Devices (IEDs) in Iraq: Effects and countermeasures. In: Congressional Research Service Report for Congress. Available from http://www.history.navy .mil/library/online/ied.htm.
- Williams, R. (2010, December 02). Baby video torture killer an "Evil Monster." Sky News. Available from http://news.sky.com/skynews/Home/UK-News/Charlie-Hunt-Murderer-Of-Baby-Filmed-While-He-Was-Tortured-Darren-Newton-Branded-Evil-Monster/Article/201012115845372?f=rss.